Risultati

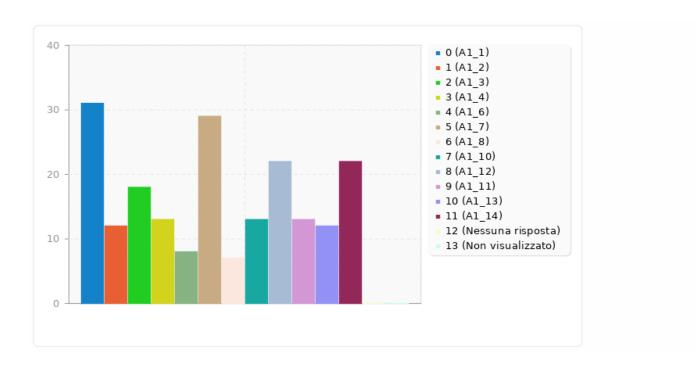
Indagine 275526

Numero di record in questa query:	200
Record totali nell'indagine:	200
Percentuale del totale:	100.00%

Which Ph.D. course were you following last academic year (2019/20)?

Risposta	Conteggio	Percentuale
Applied Mathematics & Mathematical Analysis (A1_1)	31	15.50%
Astroparticle Physics (A1_2)	12	6.00%
Astrophysics/Astrophysics and Cosmology (A1_3)	18	9.00%
Cognitive Neuroscience (A1_4)	13	6.50%
Functional and Structural Genomics (A1_6)	8	4.00%
Geometry & Mathematical Physics (A1_7)	29	14.50%
Molecular Biology (JuMBo) (A1_8)	7	3.50%
Neurobiology (A1_10)	13	6.50%
Statistical Physics (A1_12)	22	11.00%
Physics and Chemistry of Biological Systems (A1_11)	13	6.50%
Theoretical Particle Physics (A1_13)	12	6.00%
Theory and Numerical Simulation of Condensed Matter (A1_14)	22	11.00%
Nessuna risposta	0	0.00%
Non visualizzato	0	0.00%

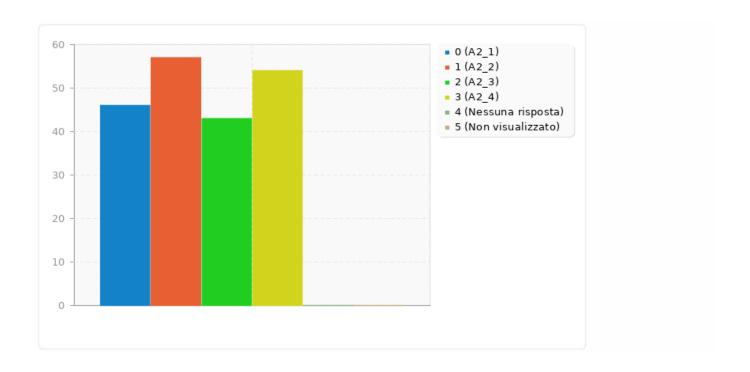
Which Ph.D. course were you following last academic year (2019/20)?



Year of course ? (Last academic year 2019/20)

Risposta	Conteggio	Percentuale
1 (A2_1)	46	23.00%
2 (A2_2)	57	28.50%
3 (A2_3)	43	21.50%
4 (A2_4)	54	27.00%
Nessuna risposta	0	0.00%
Non visualizzato	0	0.00%

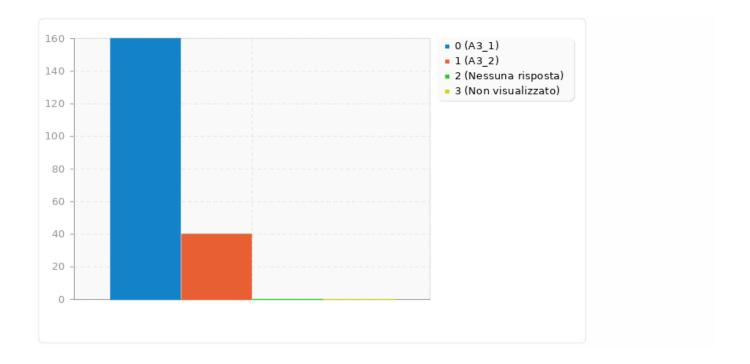
Year of course ? (Last academic year 2019/20)



Nationality?

Risposta	Conteggio	Percentuale
Italian or EU country (A3_1)	160	80.00%
Non EU country (A3_2)	40	20.00%
Nessuna risposta	0	0.00%
Non visualizzato	0	0.00%

Nationality?

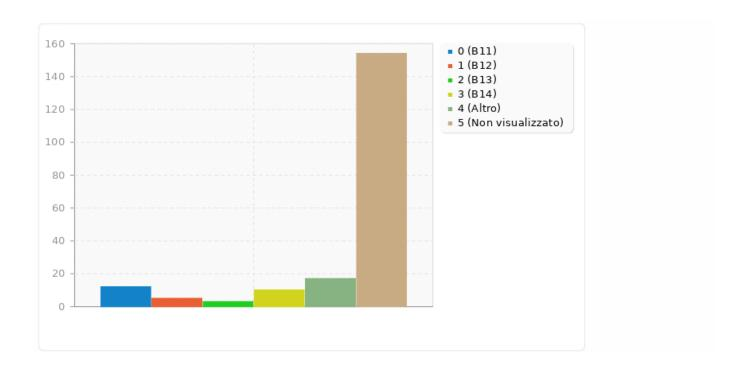


What were your major problems when you arrived at SISSA?

Risposta	Conteggio	Percentuale
Finding a permanent accommodation (B11)	12	6.00%
Insufficient knowledge of English (B12)	5	2.50%
Getting the permit of stay ("permesso di soggiorno") (B13)	3	1.50%
Difficulty in establishing social contacts and interactions (B14)	10	5.00%
Altro	17	8.50%
Non visualizzato	154	77.00%

ID	Risposta
71	none
73	administrative issues
81	Too long travel from home to SISSA
98	no big problems
114	none
125	none
171	menaging the bureaucracy
175	No problems
184	Difficulty in establishing social contacts and interactions outside the SISSA community
185	non-sissa bureaucracy
186	none in particular
192	The bureaucracy of the city is not very efficient (I have troubles in getting the ARDISS discount and the social healthcare)
225	Bureaucracy
240	ARDISS card for lunch discounts, which I still didn't manage!
259	Skimming through all the burocratic stuff. Not that's too complicated, the problem is that is not documented at all (except for an outdated "wiki" which just make things worse)
260	starting the courses in october instead of november
267	Getting the mensa card and esse3 stuff in general

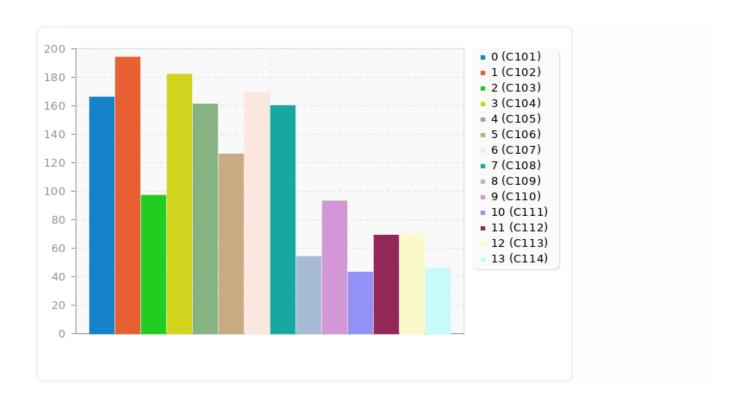
What were your major problems when you arrived at SISSA?



Which of the following topics are you actually informed about?

Risposta	Conteggio	Percentuale
SISSA Statute and Ph.D rules (C101)	166	83.00%
SISSA contributions (housing, laptop, etc.) (C102)	194	97.00%
Housing Service (C103)	97	48.50%
ARDISS card to get meal discounts and the process to obtain them (ISEE) (C104)	182	91.00%
Psychological Assistance (C105)	161	80.50%
Students@sissa wiki (C106)	126	63.00%
Students' representatives (C107)	169	84.50%
SISSA Club Activities (C108)	160	80.00%
CUS (Trieste university sport activities organizing committee) (C109)	54	27.00%
SISSA Kindergarten (C110)	93	46.50%
Dental care (C111)	43	21.50%
CUG (Guarantee committee for equal opportunities, employee well-being and and non- discrimination at work) (C112)	69	34.50%
Ombudsperson (C113)	70	35.00%
TTO (Technology transfer service) (C114)	46	23.00%

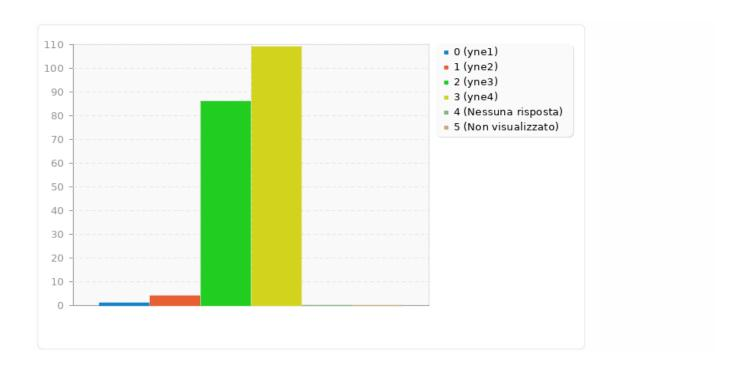
Which of the following topics are you actually informed about?



How would you judge the efficiency of the Students' secretariat?

Risposta	Conteggio	Percentuale
Not at all efficient (yne1)	1	0.50%
Rather inefficient, with room for improvement (yne2)	4	2.00%
Efficient enough (yne3)	86	43.00%
Extremely efficient (yne4)	109	54.50%
Nessuna risposta	0	0.00%
Non visualizzato	0	0.00%

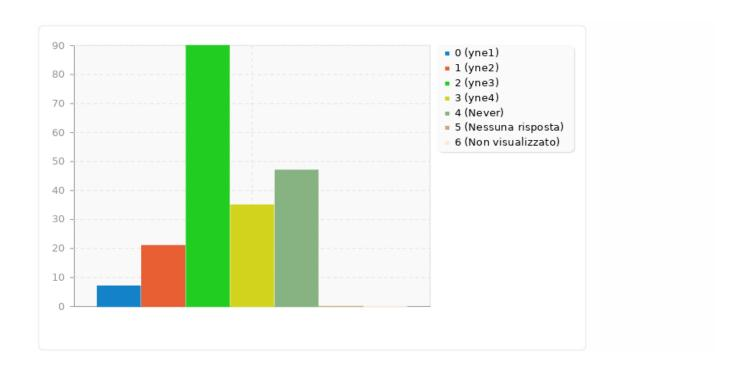
How would you judge the efficiency of the Students' secretariat?



How would you judge the efficiency of the Help Desk?

Risposta	Conteggio	Percentuale
Not at all efficient (yne1)	7	3.50%
Rather inefficient, with room for improvement (yne2)	21	10.50%
Efficient enough (yne3)	90	45.00%
Extremely efficient (yne4)	35	17.50%
I've never used this service (Never)	47	23.50%
Nessuna risposta	0	0.00%
Non visualizzato	0	0.00%

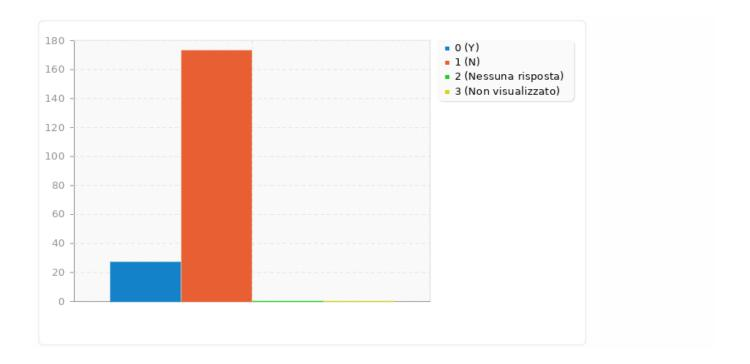
How would you judge the efficiency of the Help Desk?



Did you participate in any Talent Valorization activity proposed by the Technology Transfer Service (TTO) such as Job Fairs, PHD4PMI, application for job position, technology transfer seminars?

Risposta	Conteggio	Percentuale
Sì (Y)	27	13.50%
No (N)	173	86.50%
Nessuna risposta	0	0.00%
Non visualizzato	0	0.00%

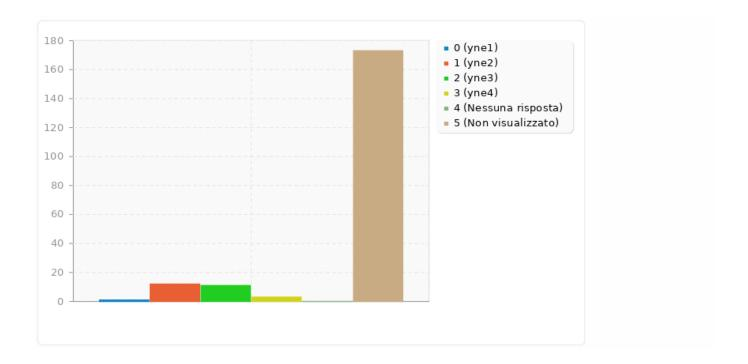
Did you participate in any Talent Valorization activity proposed by the Technology Transfer Service (TTO) such as Job Fairs, PHD4PMI, application for job position, technology transfer seminars?



How would you judge the efficacy of the activities carried out by the Technology Transfer Office (TTO) you have attended?

Risposta	Conteggio	Percentuale
Not at all efficacious (yne1)	1	0.50%
Not particularly efficacious, with room for improvement (yne2)	12	6.00%
Efficacious enough (yne3)	11	5.50%
Absolutely efficacious (yne4)	3	1.50%
Nessuna risposta	0	0.00%
Non visualizzato	173	86.50%

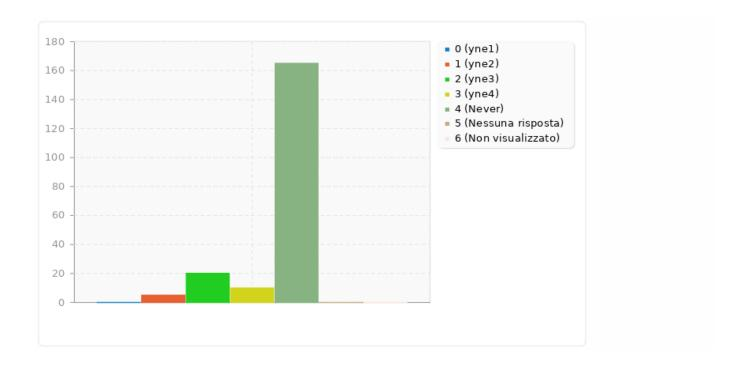
How would you judge the efficacy of the activities carried out by the Technology Transfer Office (TTO) you have attended?



How would you judge the efficiency of the Psychological Support Service?

Risposta	Conteggio	Percentuale
Not at all efficient (yne1)	0	0.00%
Rather inefficient, with room for improvement (yne2)	5	2.50%
Efficient enough (yne3)	20	10.00%
Extremely efficient (yne4)	10	5.00%
I've never used this service (Never)	165	82.50%
Nessuna risposta	0	0.00%
Non visualizzato	0	0.00%

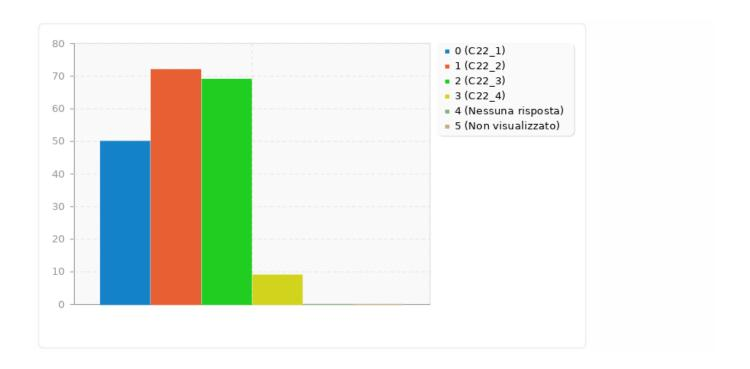
How would you judge the efficiency of the Psychological Support Service?



How many hours do you spend (on average) at SISSA per day?

Risposta	Conteggio	Percentuale
0-6 (C22_1)	50	25.00%
6-8 (C22_2)	72	36.00%
8-10 (C22_3)	69	34.50%
>10 (C22_4)	9	4.50%
Nessuna risposta	0	0.00%
Non visualizzato	0	0.00%

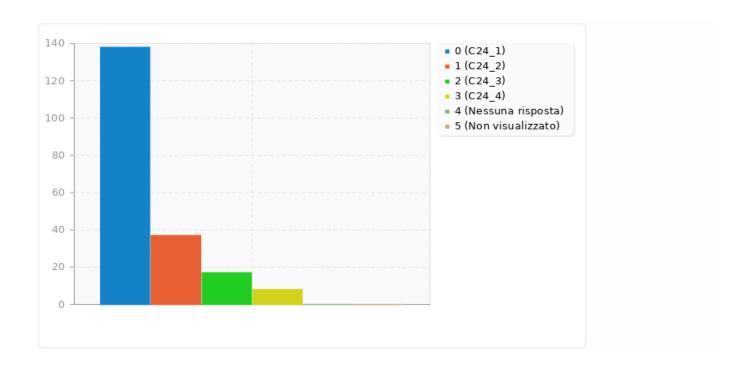
How many hours do you spend (on average) at SISSA per day?



How many hours do you spend (on average) during the weekend at Sissa?

Risposta	Conteggio	Percentuale
0 (C24_1)	138	69.00%
1-4 (C24_2)	37	18.50%
4-8 (C24_3)	17	8.50%
>8 (C24_4)	8	4.00%
Nessuna risposta	0	0.00%
Non visualizzato	0	0.00%

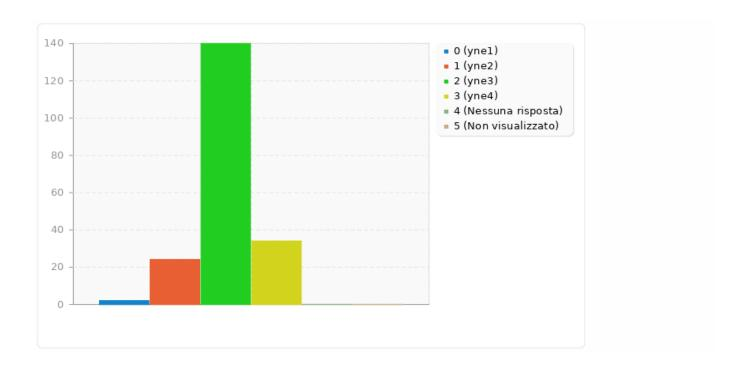
How many hours do you spend (on average) during the weekend at Sissa?



How would you judge the quality of teaching equipment in lecture rooms (e.g. projectors, etc...)?

Risposta	Conteggio	Percentuale
Not at all satisfying (yne1)	2	1.00%
Rather unsatisfying, with room for improvement (yne2)	24	12.00%
Satisfying enough (yne3)	140	70.00%
Extremely satisfying (yne4)	34	17.00%
Nessuna risposta	0	0.00%
Non visualizzato	0	0.00%

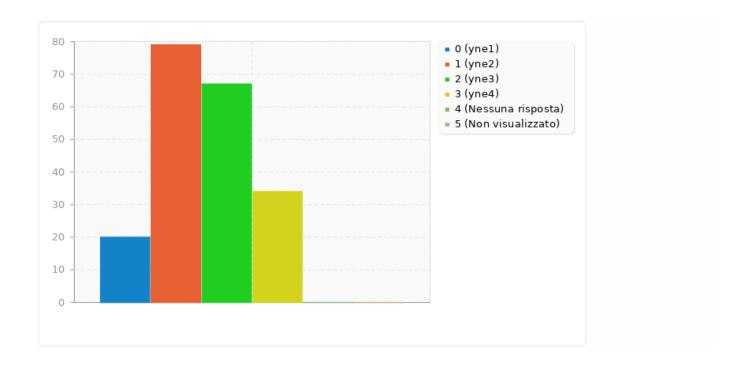
How would you judge the quality of teaching equipment in lecture rooms (e.g. projectors, etc...)?



Riepilogo per H5(SQ001)[Representation in your Area Council]

Risposta	Conteggio	Percentuale
Not at all informed (yne1)	20	10.00%
Somewhat informed (yne2)	79	39.50%
Informed enough (yne3)	67	33.50%
Extremely informed (yne4)	34	17.00%
Nessuna risposta	0	0.00%
Non visualizzato	0	0.00%

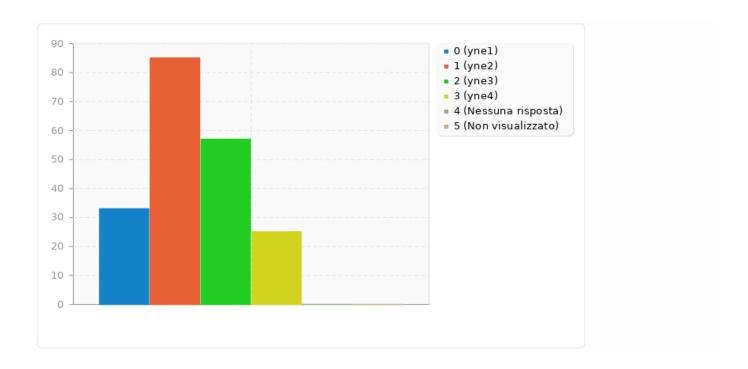
Riepilogo per H5(SQ001)[Representation in your Area Council]



Riepilogo per H5(SQ002)[Representation in the Academic Senate]

Risposta	Conteggio	Percentuale
Not at all informed (yne1)	33	16.50%
Somewhat informed (yne2)	85	42.50%
Informed enough (yne3)	57	28.50%
Extremely informed (yne4)	25	12.50%
Nessuna risposta	0	0.00%
Non visualizzato	0	0.00%

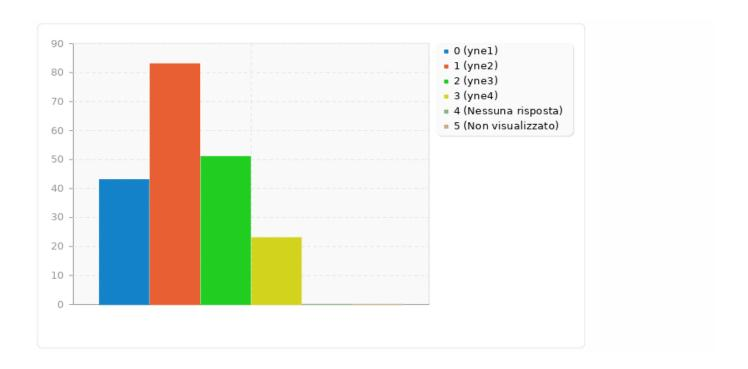
Riepilogo per H5(SQ002)[Representation in the Academic Senate]



Riepilogo per H5(SQ003)[Representation in the Administrative Council/Board of Directors]

Risposta	Conteggio	Percentuale
Not at all informed (yne1)	43	21.50%
Somewhat informed (yne2)	83	41.50%
Informed enough (yne3)	51	25.50%
Extremely informed (yne4)	23	11.50%
Nessuna risposta	0	0.00%
Non visualizzato	0	0.00%

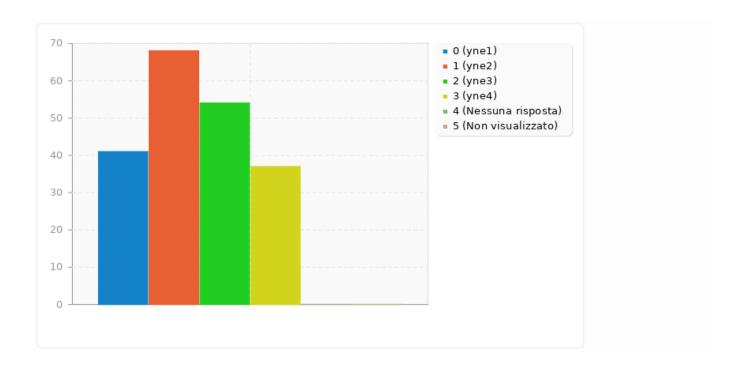
Riepilogo per H5(SQ003)[Representation in the Administrative Council/Board of Directors]



Riepilogo per H5(SQ004)[Representation in the ARDISS Committee]

Risposta	Conteggio	Percentuale
Not at all informed (yne1)	41	20.50%
Somewhat informed (yne2)	68	34.00%
Informed enough (yne3)	54	27.00%
Extremely informed (yne4)	37	18.50%
Nessuna risposta	0	0.00%
Non visualizzato	0	0.00%

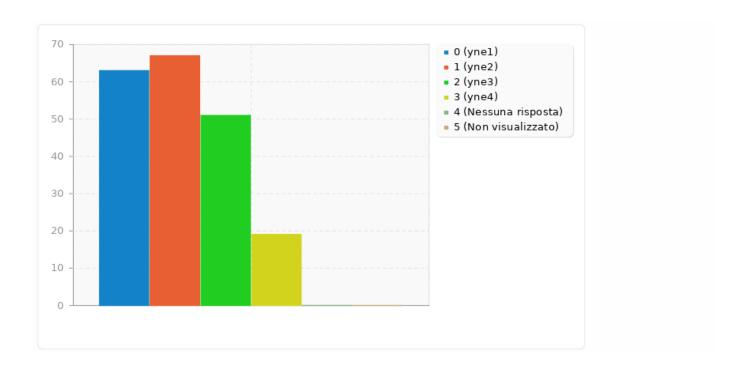
Riepilogo per H5(SQ004)[Representation in the ARDISS Committee]



Riepilogo per H5(SQ005)[Representation in the Student-Professors Joint Committee ("commissione paritetica")]

Risposta	Conteggio	Percentuale
Not at all informed (yne1)	63	31.50%
Somewhat informed (yne2)	67	33.50%
Informed enough (yne3)	51	25.50%
Extremely informed (yne4)	19	9.50%
Nessuna risposta	0	0.00%
Non visualizzato	0	0.00%

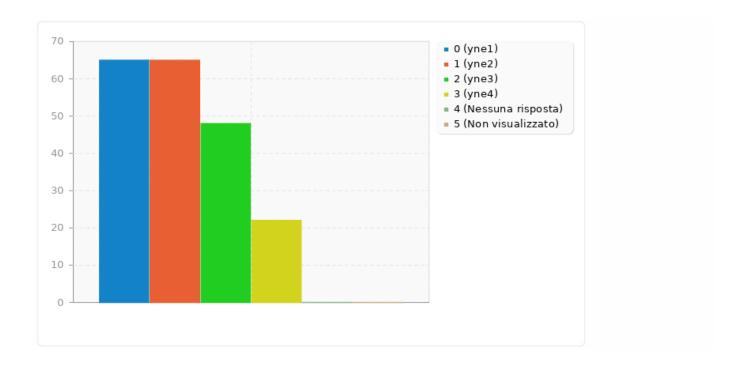
Riepilogo per H5(SQ005)[Representation in the Student-Professors Joint Committee ("commissione paritetica")]



Riepilogo per H5(SQ006)[Representation in the Evaluation Unit ("nucleo di valutazione")]

Risposta	Conteggio	Percentuale
Not at all informed (yne1)	65	32.50%
Somewhat informed (yne2)	65	32.50%
Informed enough (yne3)	48	24.00%
Extremely informed (yne4)	22	11.00%
Nessuna risposta	0	0.00%
Non visualizzato	0	0.00%

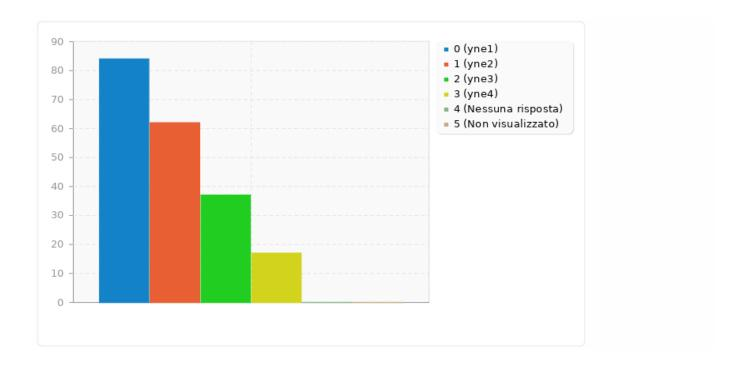
Riepilogo per H5(SQ006)[Representation in the Evaluation Unit ("nucleo di valutazione")]



Riepilogo per H5(SQ007)[Representation in the Guarantee Committee for equal opportunities, employee well-being and non-discrimination at work (CUG)]

Risposta	Conteggio	Percentuale
Not at all informed (yne1)	84	42.00%
Somewhat informed (yne2)	62	31.00%
Informed enough (yne3)	37	18.50%
Extremely informed (yne4)	17	8.50%
Nessuna risposta	0	0.00%
Non visualizzato	0	0.00%

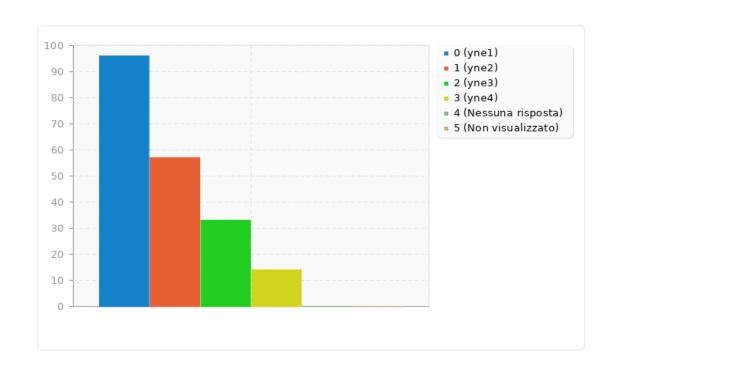
Riepilogo per H5(SQ007)[Representation in the Guarantee Committee for equal opportunities, employee well-being and non-discrimination at work (CUG)]



Riepilogo per H5(SQ008)[Representation in the Quality Assurance Unit ("presidio di qualità")]

Risposta	Conteggio	Percentuale
Not at all informed (yne1)	96	48.00%
Somewhat informed (yne2)	57	28.50%
Informed enough (yne3)	33	16.50%
Extremely informed (yne4)	14	7.00%
Nessuna risposta	0	0.00%
Non visualizzato	0	0.00%

Riepilogo per H5(SQ008)[Representation in the Quality Assurance Unit ("presidio di qualità")]

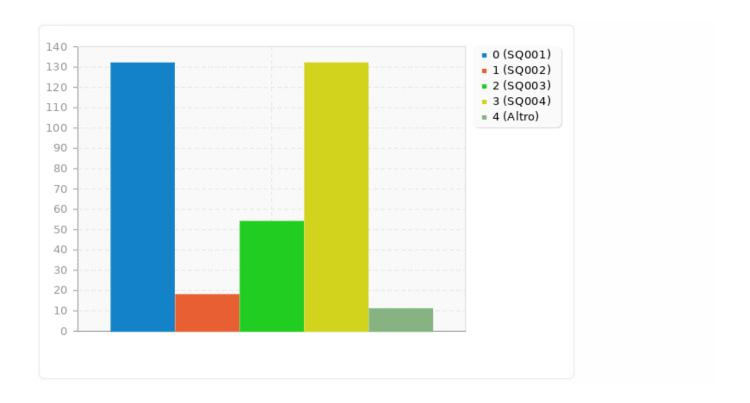


How do you get informed about the activities of student representatives?

Risposta	Conteggio	Percentuale
Word-of-mouth (SQ001)	132	66.00%
Posters and flyers (SQ002)	18	9.00%
Social media (SQ003)	54	27.00%
Direct communication from the student representatives (SQ004)	132	66.00%
Altro	11	5.50%

ID	Risposta
36	Email
43	email
55	receiving emails
57	email
61	Student Reps website
75	email
132	emails
135	mail
203	email
218 262	email
262	Mail?

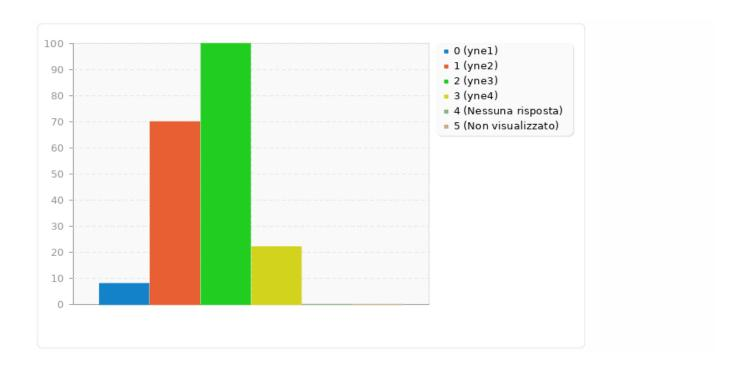
How do you get informed about the activities of student representatives?



Riepilogo per I2(SQ001)[Other research groups in your Area]

Risposta	Conteggio	Percentuale
Not at all informed (yne1)	8	4.00%
Somewhat informed (yne2)	70	35.00%
Informed enough (yne3)	100	50.00%
Extremely informed (yne4)	22	11.00%
Nessuna risposta	0	0.00%
Non visualizzato	0	0.00%

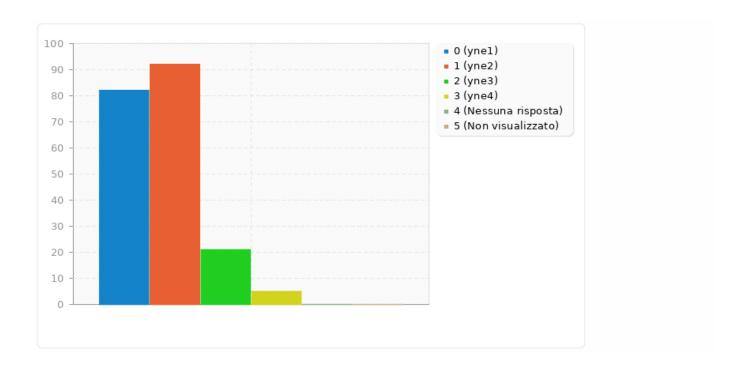
Riepilogo per I2(SQ001)[Other research groups in your Area]



Riepilogo per I2(SQ002)[Other research groups in other Areas]

Risposta	Conteggio	Percentuale
Not at all informed (yne1)	82	41.00%
Somewhat informed (yne2)	92	46.00%
Informed enough (yne3)	21	10.50%
Extremely informed (yne4)	5	2.50%
Nessuna risposta	0	0.00%
Non visualizzato	0	0.00%

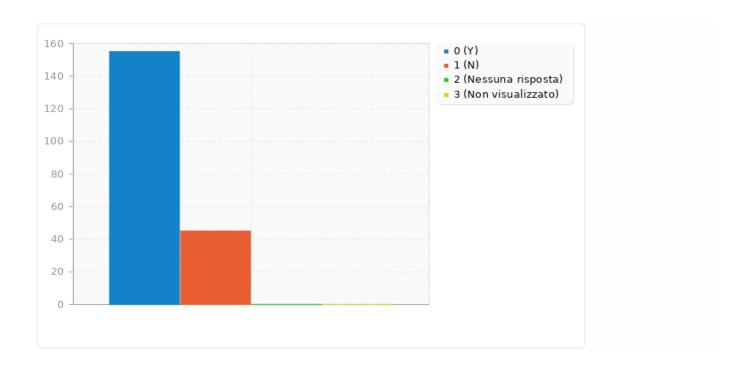
Riepilogo per I2(SQ002)[Other research groups in other Areas]



Do you think the SISSA colloquia offer adequate cross-disciplinary stimuli?

Risposta	Conteggio	Percentuale
Sì (Y)	155	77.50%
No (N)	45	22.50%
Nessuna risposta	0	0.00%
Non visualizzato	0	0.00%

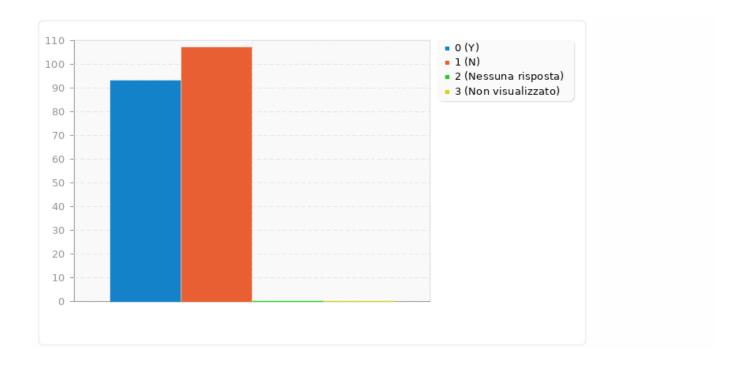
Do you think the SISSA colloquia offer adequate cross-disciplinary stimuli?



Did you attend any course offered by your PhD program in the 2019/2020 academic year?

Risposta	Conteggio	Percentuale
Sì (Y)	93	46.50%
No (N)	107	53.50%
Nessuna risposta	0	0.00%
Non visualizzato	0	0.00%

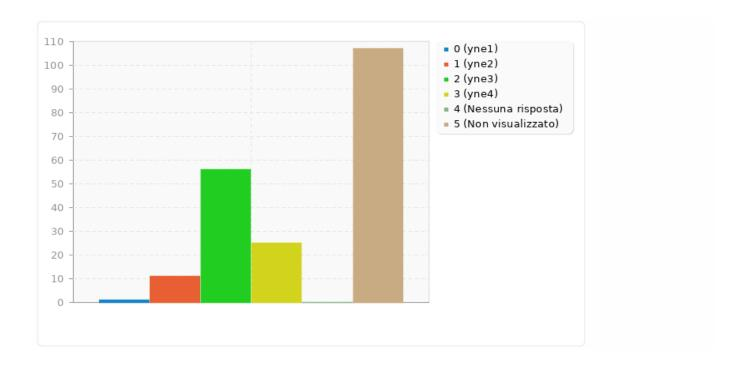
Did you attend any course offered by your PhD program in the 2019/2020 academic year?



What do you think of the average teaching quality of the courses that were organized for your PhD program?

Risposta	Conteggio	Percentuale
Extremely poor (yne1)	1	0.50%
Rather poor, with room for improvement (yne2)	11	5.50%
Good enough (yne3)	56	28.00%
Extremely good (yne4)	25	12.50%
Nessuna risposta	0	0.00%
Non visualizzato	107	53.50%

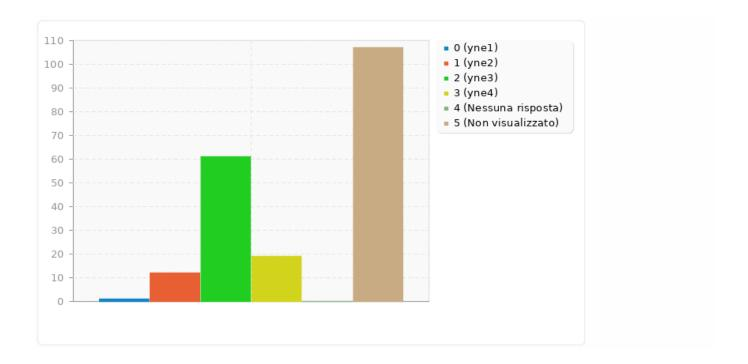
What do you think of the average teaching quality of the courses that were organized for your PhD program?



How would you judge the logistics (e.g. timetable, number of lectures, number of courses, programs, didactic materials) of the courses organized in your PhD program?

Risposta	Conteggio	Percentuale
Extremely poor (yne1)	1	0.50%
Rather poor, with room for improvement (yne2)	12	6.00%
Good enough (yne3)	61	30.50%
Extremely good (yne4)	19	9.50%
Nessuna risposta	0	0.00%
Non visualizzato	107	53.50%

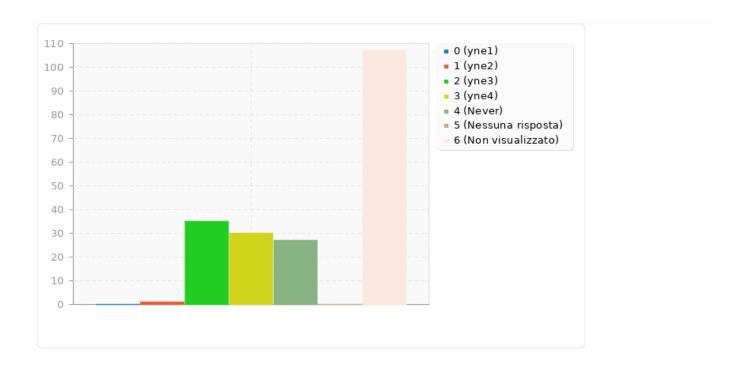
How would you judge the logistics (e.g. timetable, number of lectures, number of courses, programs, didactic materials) of the courses organized in your PhD program?



Was the level of the exams appropriated to the level of the corresponding courses?

Risposta	Conteggio	Percentuale
Not at all (yne1)	0	0.00%
Rather inappropriate (yne2)	1	0.50%
Appropriate enough (yne3)	35	17.50%
Absolutely (yne4)	30	15.00%
Not applicable (Never)	27	13.50%
Nessuna risposta	0	0.00%
Non visualizzato	107	53.50%

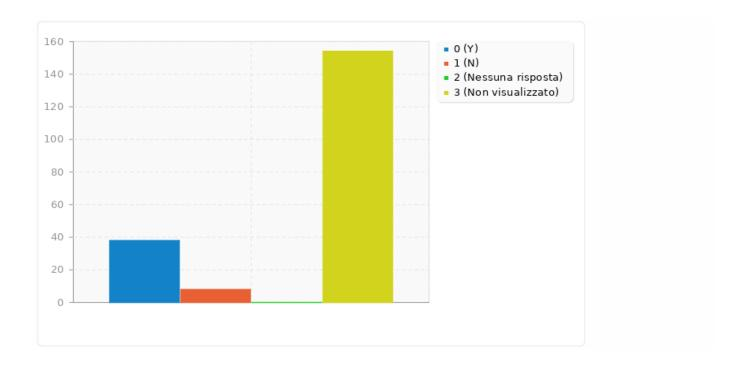
Was the level of the exams appropriated to the level of the corresponding courses?



Do you think the set of courses offered by your PhD course is adequately complete?

Risposta	Conteggio	Percentuale
Sì (Y)	38	19.00%
No (N)	8	4.00%
Nessuna risposta	0	0.00%
Non visualizzato	154	77.00%

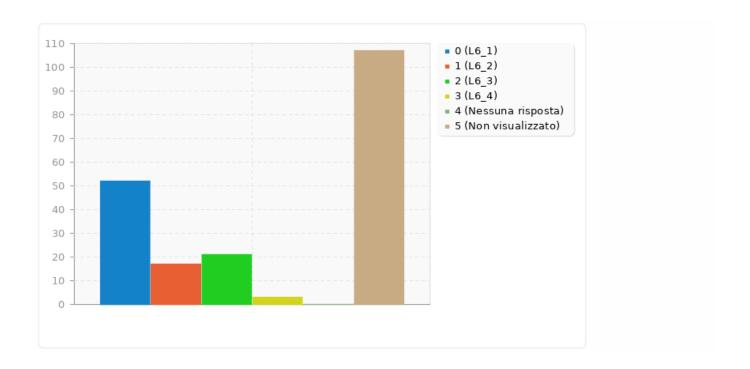
Do you think the set of courses offered by your PhD course is adequately complete?



Have you attended courses that were organized by other SISSA PhD programs?

Risposta	Conteggio	Percentuale
No (L6_1)	52	26.00%
Yes just 1 (L6_2)	17	8.50%
Yes more than 1 less than 5 (L6_3)	21	10.50%
Yes 5 or more (L6_4)	3	1.50%
Nessuna risposta	0	0.00%
Non visualizzato	107	53.50%

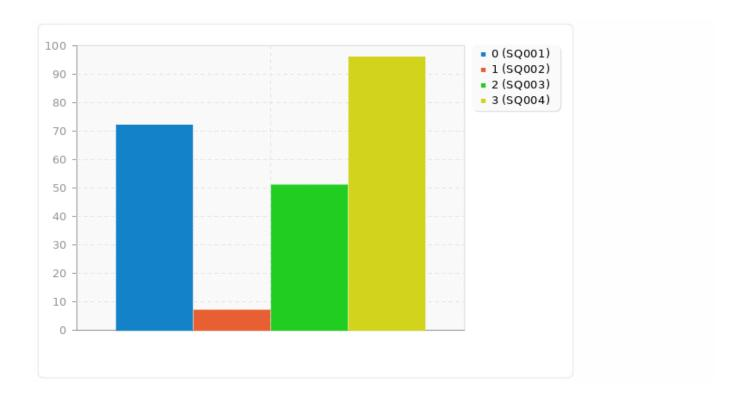
Have you attended courses that were organized by other SISSA PhD programs?



Have you attended courses or seminars in other institutions outside of SISSA during the academic year 2019/2020?

Risposta	Conteggio	Percentuale
Yes, in another research institute in Trieste (e.g., ICTP, ICGEB) (SQ001)	72	36.00%
Yes, at the University of Trieste (SQ002)	7	3.50%
Yes, in an institute outside of Trieste (SQ003)	51	25.50%
No (SQ004)	96	48.00%

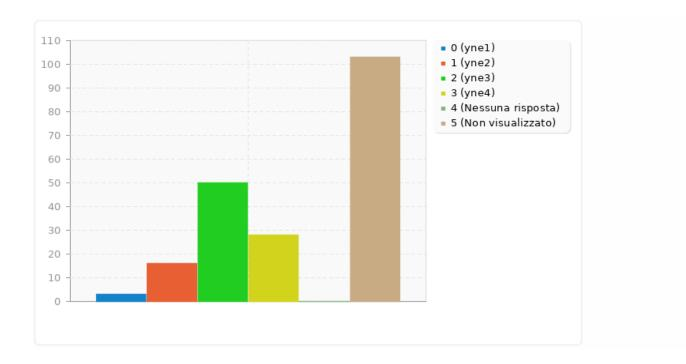
Have you attended courses or seminars in other institutions outside of SISSA during the academic year 2019/2020?



How helpful for strengthening your scientific background would you judge the courses you attended during your PhD career?

Risposta	Conteggio	Percentuale
Not at all helpful (yne1)	3	1.50%
Rather unhelpful (yne2)	16	8.00%
Helpful enough (yne3)	50	25.00%
Absolutely helpful (yne4)	28	14.00%
Nessuna risposta	0	0.00%
Non visualizzato	103	51.50%

How helpful for strengthening your scientific background would you judge the courses you attended during your PhD career?

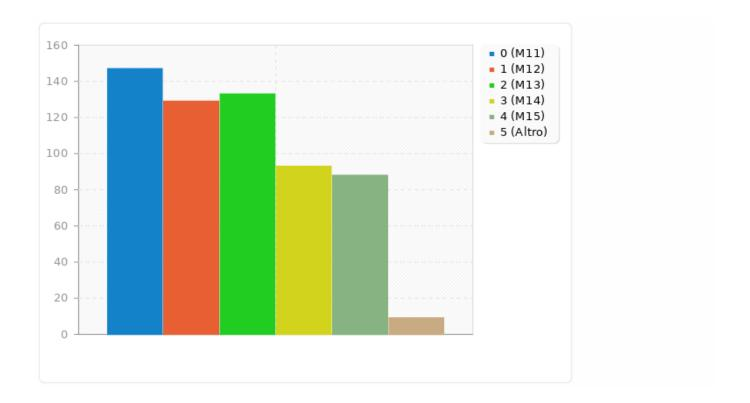


Which activities do you think that are/have been/would be useful for your research activity:

Risposta	Conteggio	Percentuale
Seminars (M11)	147	73.50%
Schools (M12)	129	64.50%
Group Meetings (M13)	133	66.50%
Journal Clubs (M14)	93	46.50%
Senior Students Tutorials (M15)	88	44.00%
Altro	9	4.50%

ID	Risposta
78	You forgot "none"
87	courses
115	less seminars and journal club
135	Discussion between students
141	practical courses
153	Interdisciplinary JC
167	meeting with professors
194	conferences
209	congress

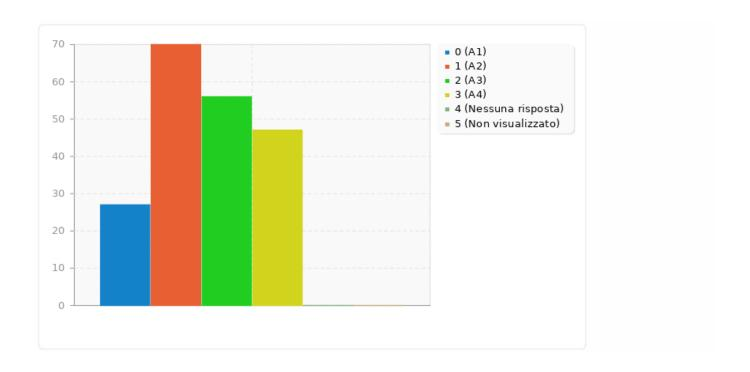
Which activities do you think that are/have been/would be useful for your research activity:



On average, how many seminars do you attend at SISSA per year?

Risposta	Conteggio	Percentuale
< 5 (A1)	27	13.50%
6 - 10 (A2)	70	35.00%
11 - 20 (A3)	56	28.00%
> 20 (A4)	47	23.50%
Nessuna risposta	0	0.00%
Non visualizzato	0	0.00%

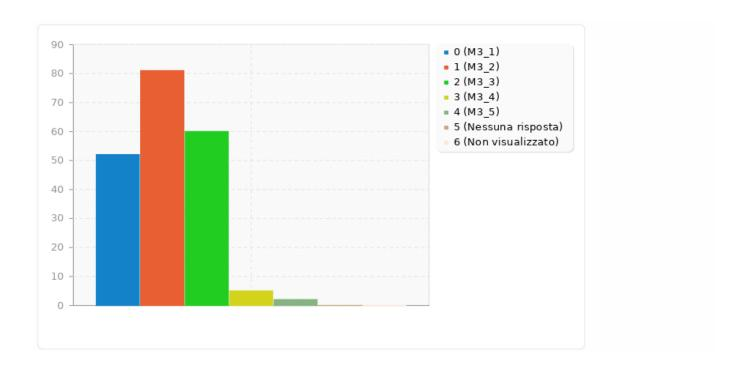
On average, how many seminars do you attend at SISSA per year?



How many Conferences or Schools (not in Trieste) per year do you attend?

Risposta	Conteggio	Percentuale
0 (M3_1)	52	26.00%
1 (M3_2)	81	40.50%
2-3 (M3_3)	60	30.00%
4-5 (M3_4)	5	2.50%
>5 (M3_5)	2	1.00%
Nessuna risposta	0	0.00%
Non visualizzato	0	0.00%

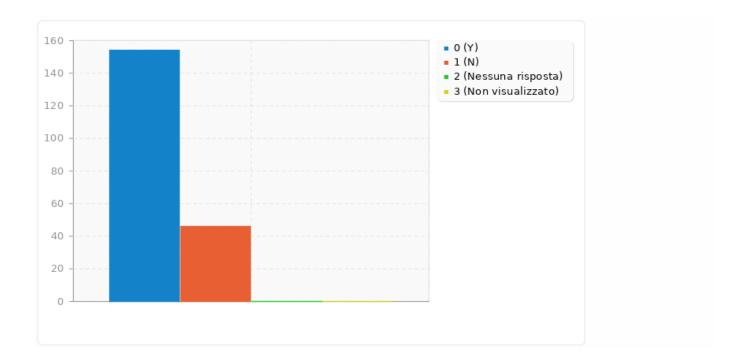
How many Conferences or Schools (not in Trieste) per year do you attend?



During your PhD, did SISSA student allowance grant you enough funds to attend Conference/School you were interested in outside Trieste?

Risposta	Conteggio	Percentuale
Sì (Y)	154	77.00%
No (N)	46	23.00%
Nessuna risposta	0	0.00%
Non visualizzato	0	0.00%

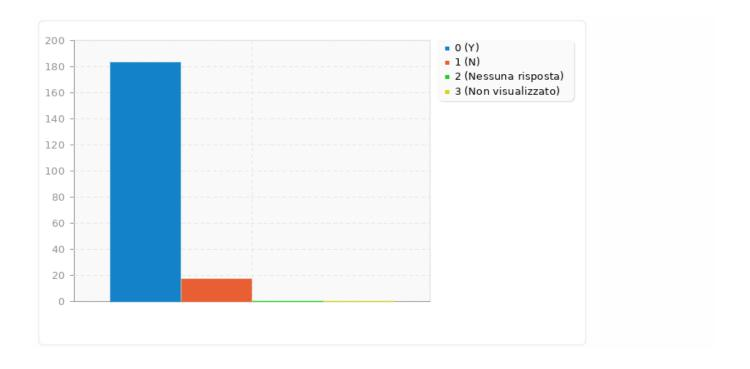
During your PhD, did SISSA student allowance grant you enough funds to attend Conference/School you were interested in outside Trieste?



Do you currently have a research project?

Risposta	Conteggio	Percentuale
Sì (Y)	183	91.50%
No (N)	17	8.50%
Nessuna risposta	0	0.00%
Non visualizzato	0	0.00%

Do you currently have a research project?

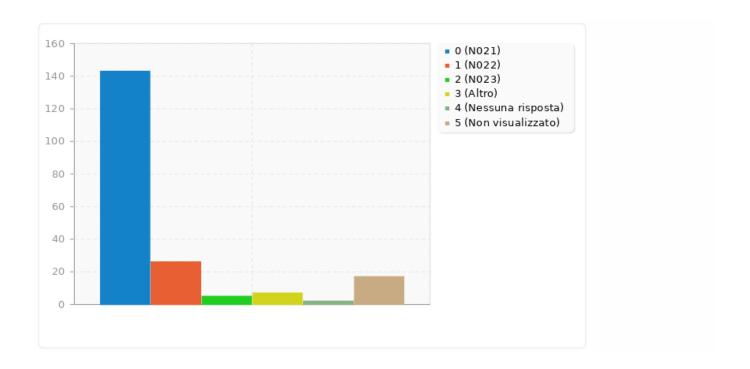


How did you choose your research project?

Risposta	Conteggio	Percentuale
It was suggested by my supervisor (N021)	143	71.50%
I proposed it to my supervisor (N022)	26	13.00%
I did not choose my research project (N023)	5	2.50%
Altro	7	3.50%
Nessuna risposta	2	1.00%
Non visualizzato	17	8.50%

ID	Risposta
89	Decided together with my supervisor
112	We discussed about it with stimuli and ideas both from me and from him
114	both proposals from me and suggestions from him
171	I discussed it with my supervisors
186	I proposed an idea to my supervisor, and he suggested a topic in that direction
194	It was discussed with my supervisor based on some ideas I already had
224	actively building it with my supervisor, with suggestions and proposals

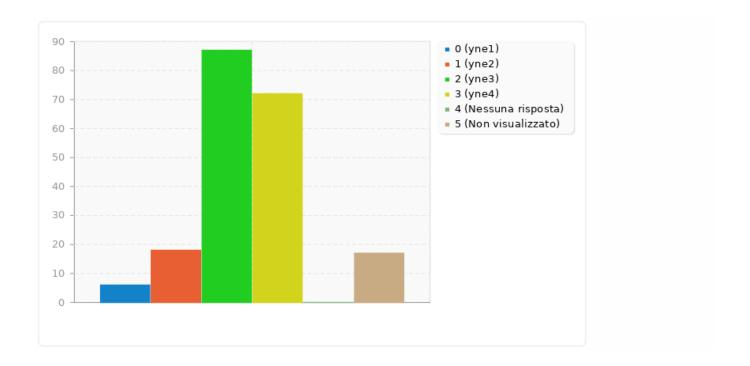
How did you choose your research project?



Does the project you are working on reflect the quality expectations that you had when you entered SISSA?

Risposta	Conteggio	Percentuale
Not at all (yne1)	6	3.00%
More no than yes (yne2)	18	9.00%
More yes than no (yne3)	87	43.50%
Absolutely (yne4)	72	36.00%
Nessuna risposta	0	0.00%
Non visualizzato	17	8.50%

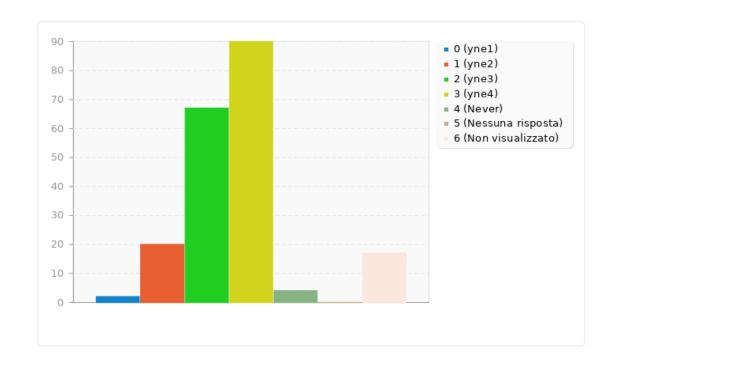
Does the project you are working on reflect the quality expectations that you had when you entered SISSA?



Do you think you had adequate opportunities to become informed of the different research activities in your PhD program before choosing your research project?

Risposta	Conteggio	Percentuale
Not at all (yne1)	2	1.00%
More no than yes (yne2)	20	10.00%
More yes than no (yne3)	67	33.50%
Absolutely (yne4)	90	45.00%
Not applicable (Never)	4	2.00%
Nessuna risposta	0	0.00%
Non visualizzato	17	8.50%

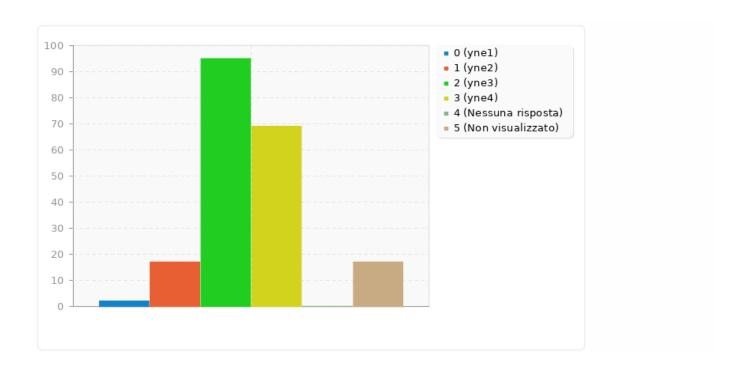
Do you think you had adequate opportunities to become informed of the different research activities in your PhD program before choosing your research project?



To what extent are you allowed to develop your personal ideas while carrying out your project?

Risposta	Conteggio	Percentuale
Not at all (yne1)	2	1.00%
To a limited extent (yne2)	17	8.50%
Enough (yne3)	95	47.50%
Completely (yne4)	69	34.50%
Nessuna risposta	0	0.00%
Non visualizzato	17	8.50%

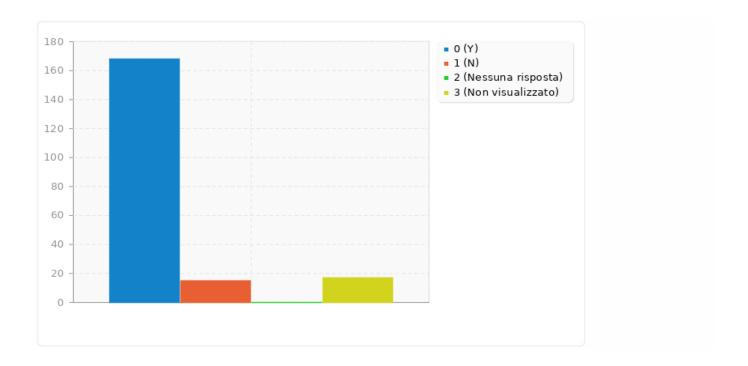
To what extent are you allowed to develop your personal ideas while carrying out your project?



Were you free to choose your supervisor?

Risposta	Conteggio	Percentuale
Sì (Y)	168	84.00%
No (N)	15	7.50%
Nessuna risposta	0	0.00%
Non visualizzato	17	8.50%

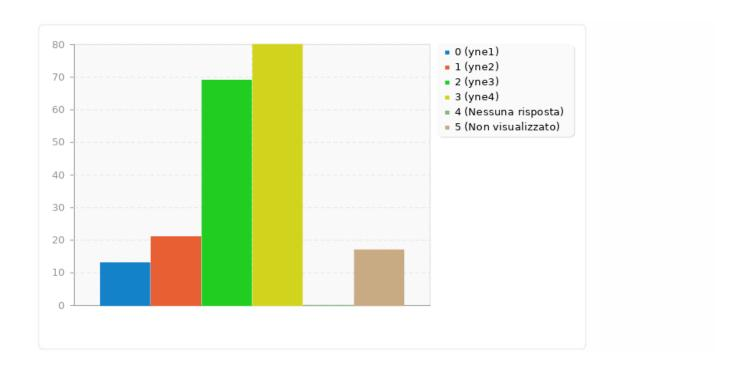
Were you free to choose your supervisor?



Are you satisfied with the amount of time you spend with your supervisor?

Risposta	Conteggio	Percentuale
Not at all (yne1)	13	6.50%
More no than yes (yne2)	21	10.50%
More yes than no (yne3)	69	34.50%
Absolutely (yne4)	80	40.00%
Nessuna risposta	0	0.00%
Non visualizzato	17	8.50%

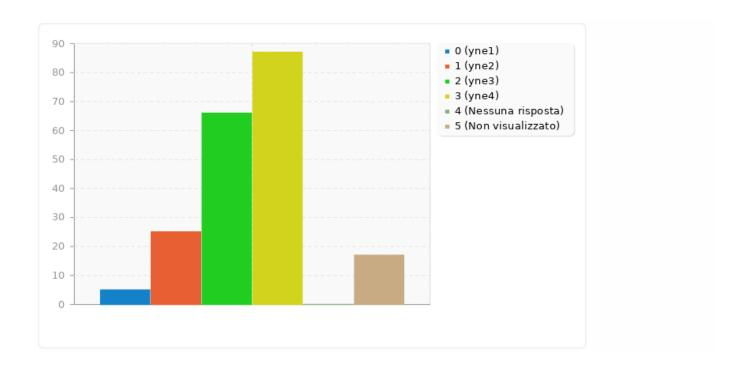
Are you satisfied with the amount of time you spend with your supervisor?



How would you judge the availability of your supervisor in helping you on your project?

Risposta	Conteggio	Percentuale
Not at all available (yne1)	5	2.50%
Less available than what I would like (yne2)	25	12.50%
Available enough (yne3)	66	33.00%
Always available (yne4)	87	43.50%
Nessuna risposta	0	0.00%
Non visualizzato	17	8.50%

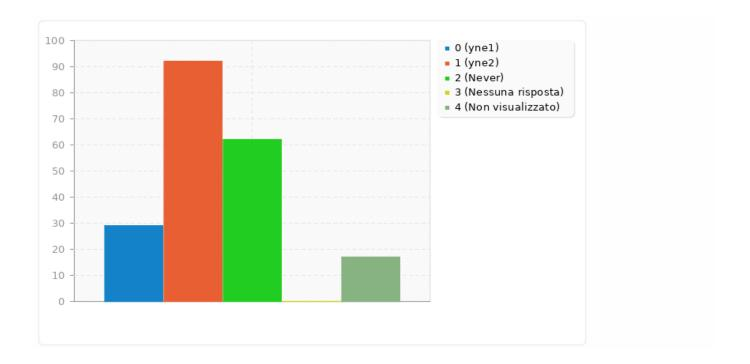
How would you judge the availability of your supervisor in helping you on your project?



In case it was necessary for your research project, has your supervisor ever encouraged you to seek additional supervision from different mentors or collaborators?

Risposta	Conteggio	Percentuale
No (yne1)	29	14.50%
Yes (yne2)	92	46.00%
I've never felt I needed additional mentors (Never)	62	31.00%
Nessuna risposta	0	0.00%
Non visualizzato	17	8.50%

In case it was necessary for your research project, has your supervisor ever encouraged you to seek additional supervision from different mentors or collaborators?



Riepilogo per N53yes

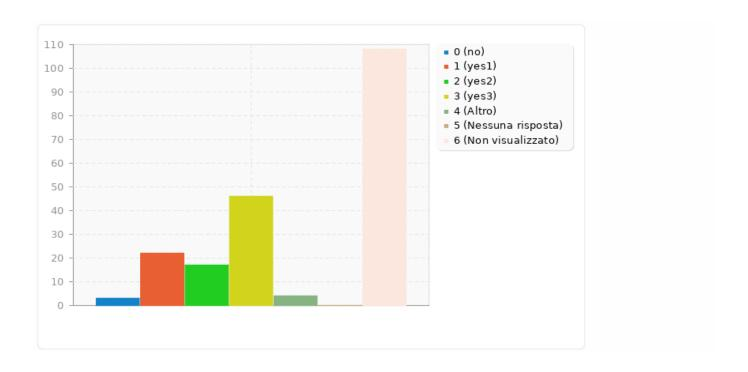
If yes, did they suggest someone?

Risposta	Conteggio	Percentuale
No (no)	3	1.50%
Yes, a researcher within my research group (yes1)	22	11.00%
Yes, a researcher in my Area (yes2)	17	8.50%
Yes, a researcher outside SISSA (yes3)	46	23.00%
Altro	4	2.00%
Nessuna risposta	0	0.00%
Non visualizzato	108	54.00%

ID	Risposta
138	all of the above
194	I proposed to my supervisor a professor in an another institute for a collaboration during my
	last PHD year.
218	We collectivit think, search and found one. (IT was more from my side than my supervisors)

Riepilogo per N53yes

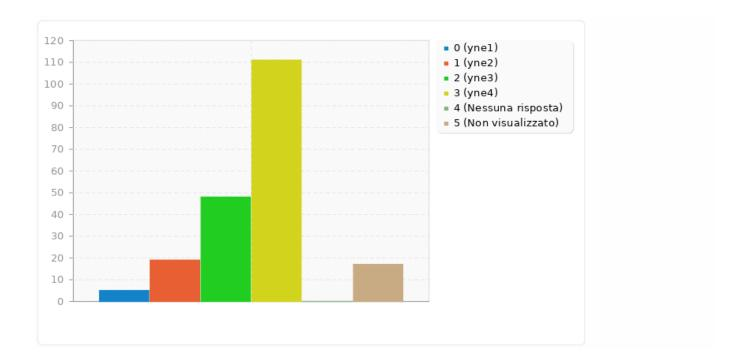
If yes, did they suggest someone?



How would you rate the amount and the quality of feedback you receive from your supervisor on your work?

Risposta	Conteggio	Percentuale
I never receive feedback (yne1)	5	2.50%
I receive some feedback, but not enough (yne2)	19	9.50%
I receive enough feedback, but I would appreciate more (yne3)	48	24.00%
I regularly receive feedback (yne4)	111	55.50%
Nessuna risposta	0	0.00%
Non visualizzato	17	8.50%

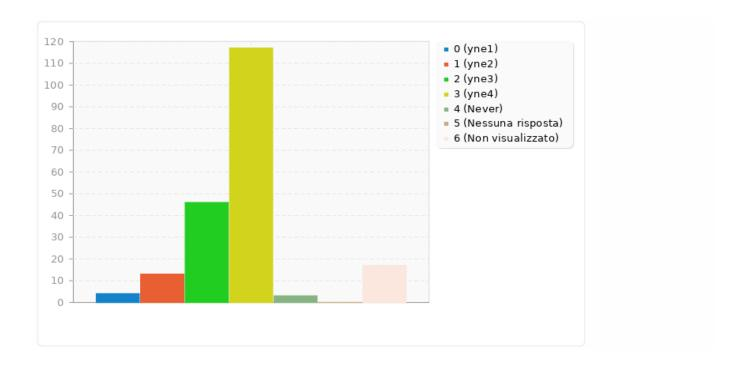
How would you rate the amount and the quality of feedback you receive from your supervisor on your work?



Riepilogo per N6(N61)[My supervisor]

Risposta	Conteggio	Percentuale
Upon request, I received no support (yne1)	4	2.00%
Upon request, I received little support (yne2)	13	6.50%
Upon request, I received enough support (yne3)	46	23.00%
Upon request, I received full support (yne4)	117	58.50%
Never requested/Not applicable (Never)	3	1.50%
Nessuna risposta	0	0.00%
Non visualizzato	17	8.50%

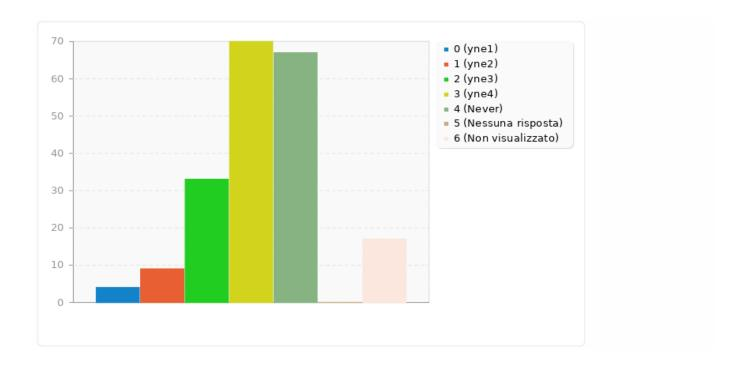
Riepilogo per N6(N61)[My supervisor]



Riepilogo per N6(N62)[A senior researcher (post-doc)]

Risposta	Conteggio	Percentuale
Upon request, I received no support (yne1)	4	2.00%
Upon request, I received little support (yne2)	9	4.50%
Upon request, I received enough support (yne3)	33	16.50%
Upon request, I received full support (yne4)	70	35.00%
Never requested/Not applicable (Never)	67	33.50%
Nessuna risposta	0	0.00%
Non visualizzato	17	8.50%

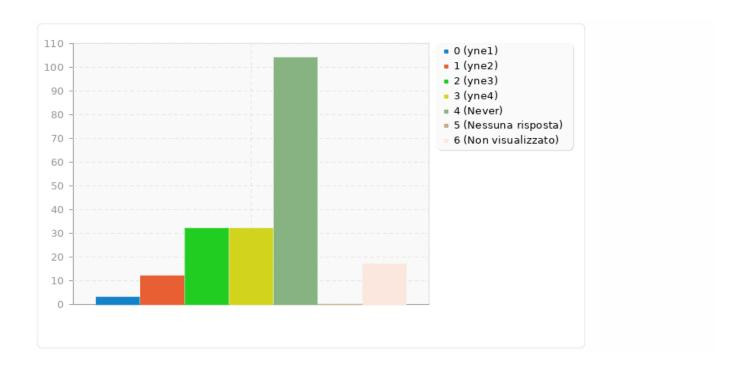
Riepilogo per N6(N62)[A senior researcher (post-doc)]



Riepilogo per N6(N63)[Other professors at SISSA]

Risposta	Conteggio	Percentuale
Upon request, I received no support (yne1)	3	1.50%
Upon request, I received little support (yne2)	12	6.00%
Upon request, I received enough support (yne3)	32	16.00%
Upon request, I received full support (yne4)	32	16.00%
Never requested/Not applicable (Never)	104	52.00%
Nessuna risposta	0	0.00%
Non visualizzato	17	8.50%

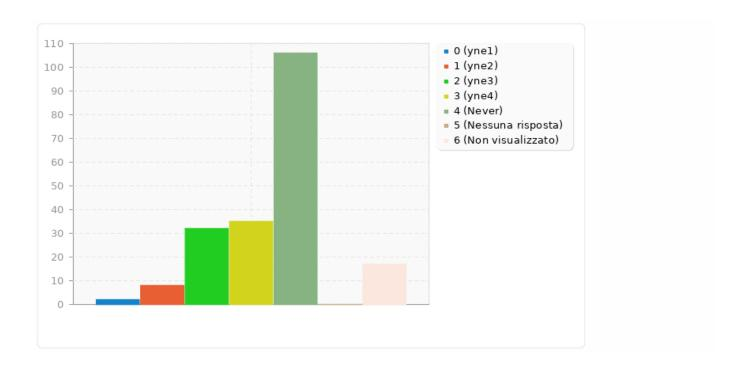
Riepilogo per N6(N63)[Other professors at SISSA]



Riepilogo per N6(N64)[Other professors outside of SISSA]

Risposta	Conteggio	Percentuale
Upon request, I received no support (yne1)	2	1.00%
Upon request, I received little support (yne2)	8	4.00%
Upon request, I received enough support (yne3)	32	16.00%
Upon request, I received full support (yne4)	35	17.50%
Never requested/Not applicable (Never)	106	53.00%
Nessuna risposta	0	0.00%
Non visualizzato	17	8.50%

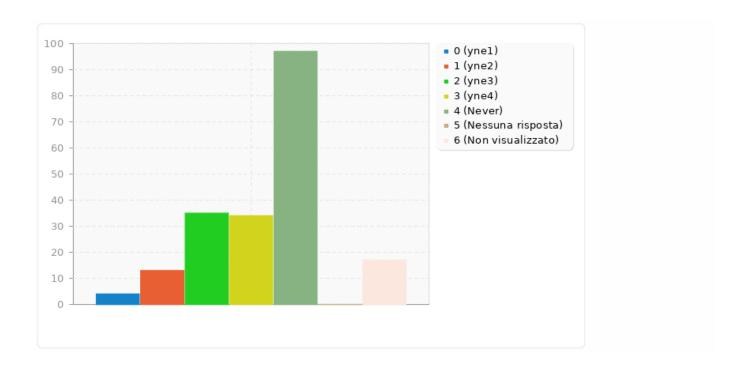
Riepilogo per N6(N64)[Other professors outside of SISSA]



Riepilogo per N6(N65)[Technicians]

Risposta	Conteggio	Percentuale
Upon request, I received no support (yne1)	4	2.00%
Upon request, I received little support (yne2)	13	6.50%
Upon request, I received enough support (yne3)	35	17.50%
Upon request, I received full support (yne4)	34	17.00%
Never requested/Not applicable (Never)	97	48.50%
Nessuna risposta	0	0.00%
Non visualizzato	17	8.50%

Riepilogo per N6(N65)[Technicians]

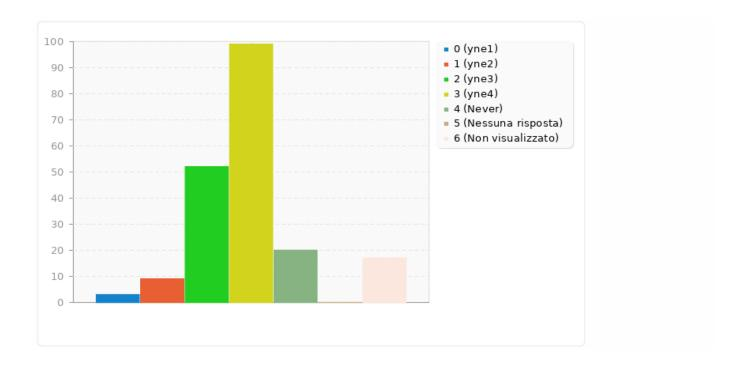


Riepilogo per N6(N66)[Other students]

Risposta	Conteggio	Percentuale
Upon request, I received no support (yne1)	3	1.50%
Upon request, I received little support (yne2)	9	4.50%
Upon request, I received enough support (yne3)	52	26.00%
Upon request, I received full support (yne4)	99	49.50%
Never requested/Not applicable (Never)	20	10.00%
Nessuna risposta	0	0.00%
Non visualizzato	17	8.50%

Riepilogo per N6(N66)[Other students]

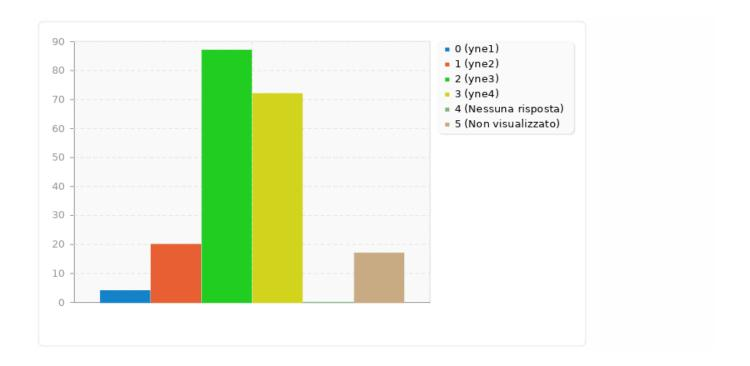
To what extent does any of the following figures support you in your research activity?



Regardless of who has been your main mentor, how would you rate the supervision on your research project?

Risposta	Conteggio	Percentuale
Completely unsatisfactory (yne1)	4	2.00%
Rather unsatisfactory (yne2)	20	10.00%
Satisfactory enough (yne3)	87	43.50%
Completely satisfactory (yne4)	72	36.00%
Nessuna risposta	0	0.00%
Non visualizzato	17	8.50%

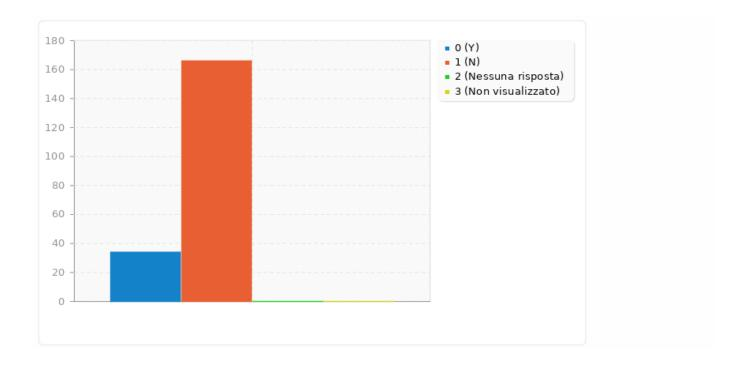
Regardless of who has been your main mentor, how would you rate the supervision on your research project?



Are you involved in experimental activities (i.e. do you use lab equipment or lab facilities)?

Risposta	Conteggio	Percentuale
Sì (Y)	34	17.00%
No (N)	166	83.00%
Nessuna risposta	0	0.00%
Non visualizzato	0	0.00%

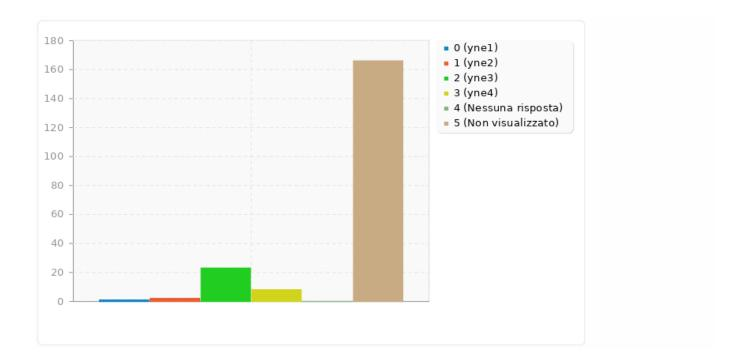
Are you involved in experimental activities (i.e. do you use lab equipment or lab facilities)?



How would you rate the availability of laboratory resources necessary for your project (in terms of facilities, consumables and equipment)?

Risposta	Conteggio	Percentuale
Completely unsatisfactory (yne1)	1	0.50%
Rather unsatisfactory (yne2)	2	1.00%
Satisfactory enough (yne3)	23	11.50%
Completely satisfactory (yne4)	8	4.00%
Nessuna risposta	0	0.00%
Non visualizzato	166	83.00%

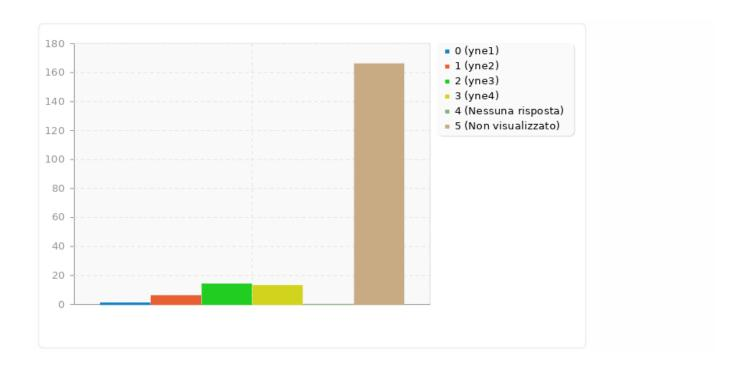
How would you rate the availability of laboratory resources necessary for your project (in terms of facilities, consumables and equipment)?



How well have you been trained for your lab activities?

Risposta	Conteggio	Percentuale
Although needed, I received no training (yne1)	1	0.50%
Although needed, I received only some training (yne2)	6	3.00%
I received enough training, but I could have had more (yne3)	14	7.00%
I received all the necessary training (yne4)	13	6.50%
Nessuna risposta	0	0.00%
Non visualizzato	166	83.00%

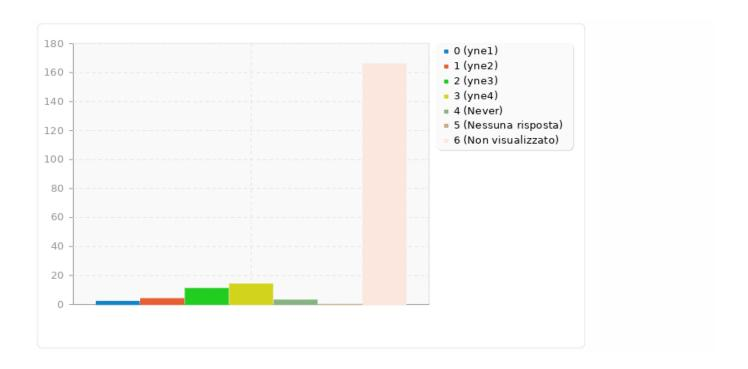
How well have you been trained for your lab activities?



How would you rate the support of the Neuroscience Area Technical Staff?

Risposta	Conteggio	Percentuale
Completely unsatisfactory (yne1)	2	1.00%
Rather unsatisfactory (yne2)	4	2.00%
Satisfactory enough (yne3)	11	5.50%
Completely satisfactory (yne4)	14	7.00%
Not applicable (Never)	3	1.50%
Nessuna risposta	0	0.00%
Non visualizzato	166	83.00%

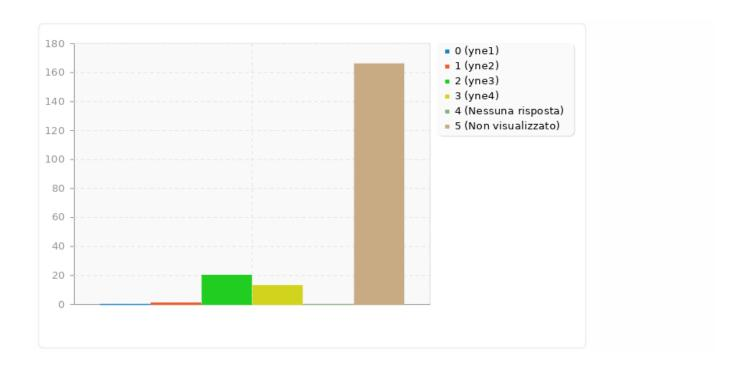
How would you rate the support of the Neuroscience Area Technical Staff?



How would you rate the safety level in the lab environment?

Risposta	Conteggio	Percentuale
Completely unsatisfactory (yne1)	0	0.00%
Rather unsatisfactory (yne2)	1	0.50%
Satisfactory enough (yne3)	20	10.00%
Completely satisfactory (yne4)	13	6.50%
Nessuna risposta	0	0.00%
Non visualizzato	166	83.00%

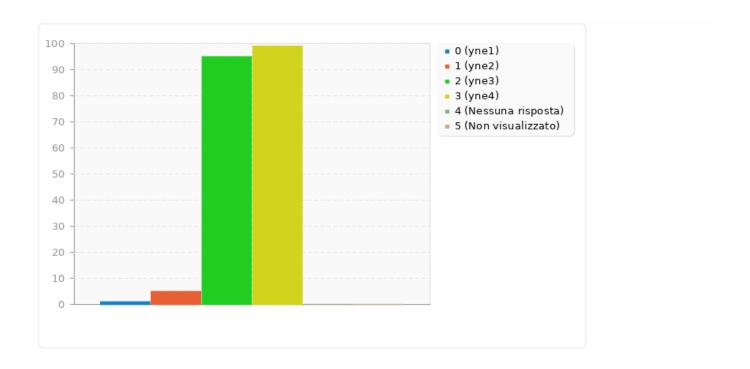
How would you rate the safety level in the lab environment?



How would you rate the safety conditions at SISSA in general?

Risposta	Conteggio	Percentuale
Completely unsatisfactory (yne1)	1	0.50%
Rather unsatisfactory (yne2)	5	2.50%
Satisfactory enough (yne3)	95	47.50%
Completely satisfactory (yne4)	99	49.50%
Nessuna risposta	0	0.00%
Non visualizzato	0	0.00%

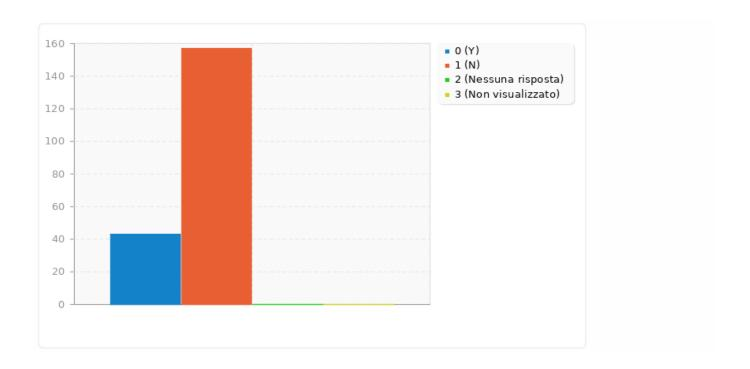
How would you rate the safety conditions at SISSA in general?



Have you ever needed/asked the support/action of the Health and Safety staff?

Risposta	Conteggio	Percentuale
Sì (Y)	43	21.50%
No (N)	157	78.50%
Nessuna risposta	0	0.00%
Non visualizzato	0	0.00%

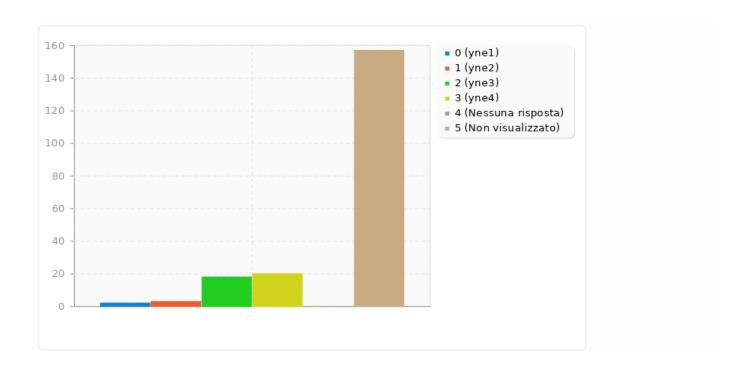
Have you ever needed/asked the support/action of the Health and Safety staff?



How would you rate the support of Health and Safety Service Staff?

Risposta	Conteggio	Percentuale
Completely unsatisfactory (yne1)	2	1.00%
Rather unsatisfactory (yne2)	3	1.50%
Satisfactory enough (yne3)	18	9.00%
Completely satisfactory (yne4)	20	10.00%
Nessuna risposta	0	0.00%
Non visualizzato	157	78.50%

How would you rate the support of Health and Safety Service Staff?

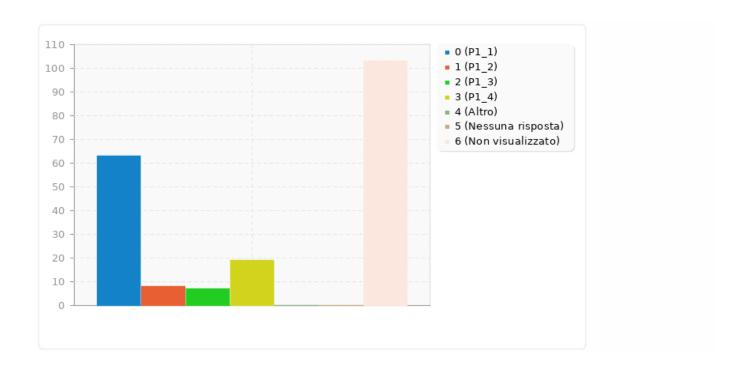


What would you like to do after your PhD?

Risposta	Conteggio	Percentuale
Keep on with a scientific career in academia (P1_1)	63	31.50%
Research and Development in the private sector (P1_2)	8	4.00%
Teaching in schools (P1_3)	7	3.50%
I don't know (P1_4)	19	9.50%
Altro	0	0.00%
Nessuna risposta	0	0.00%
Non visualizzato	103	51.50%

ID Risposta	
-------------	--

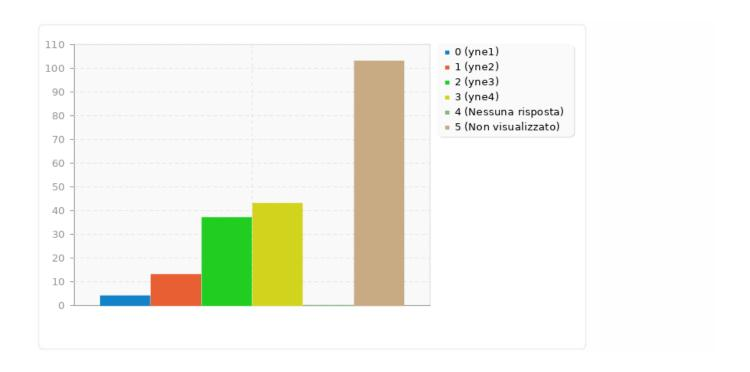
What would you like to do after your PhD?



Riepilogo per P4(P401)[Critical thinking, independence]

Risposta	Conteggio	Percentuale
Not at all effective (yne1)	4	2.00%
Not entirely effective (yne2)	13	6.50%
Effective enough (yne3)	37	18.50%
Completely effective (yne4)	43	21.50%
Nessuna risposta	0	0.00%
Non visualizzato	103	51.50%

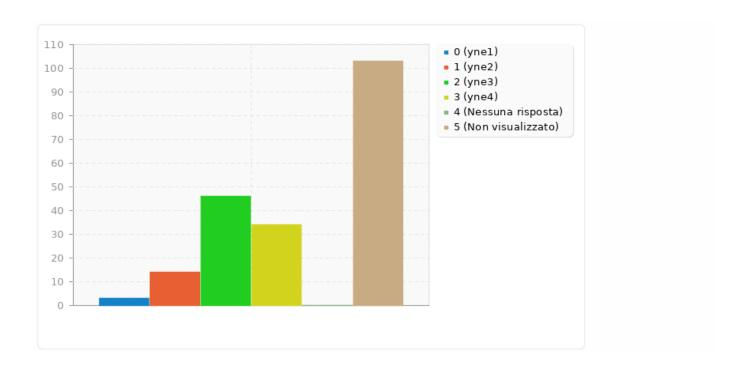
Riepilogo per P4(P401)[Critical thinking, independence]



Riepilogo per P4(P402)[Technical skills relevant to your field of choice]

Risposta	Conteggio	Percentuale
Not at all effective (yne1)	3	1.50%
Not entirely effective (yne2)	14	7.00%
Effective enough (yne3)	46	23.00%
Completely effective (yne4)	34	17.00%
Nessuna risposta	0	0.00%
Non visualizzato	103	51.50%

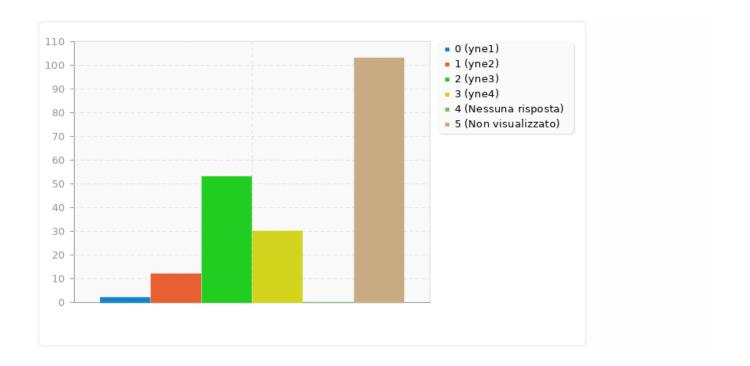
Riepilogo per P4(P402)[Technical skills relevant to your field of choice]



Riepilogo per P4(P403)[Knowledge of the relevant literature in your field of choice]

Risposta	Conteggio	Percentuale
Not at all effective (yne1)	2	1.00%
Not entirely effective (yne2)	12	6.00%
Effective enough (yne3)	53	26.50%
Completely effective (yne4)	30	15.00%
Nessuna risposta	0	0.00%
Non visualizzato	103	51.50%

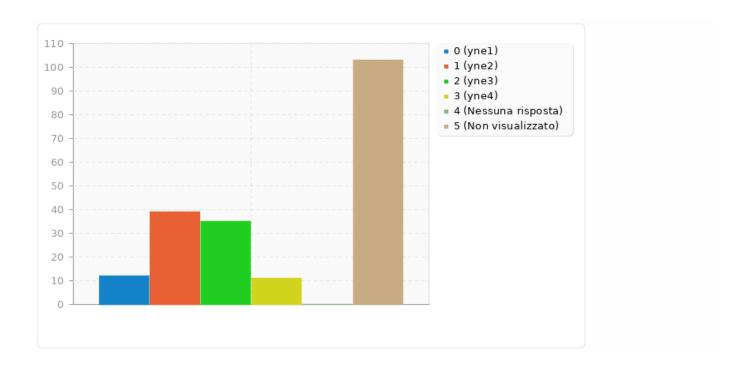
Riepilogo per P4(P403)[Knowledge of the relevant literature in your field of choice]



Riepilogo per P4(P404)[Developing a network of contacts]

Risposta	Conteggio	Percentuale
Not at all effective (yne1)	12	6.00%
Not entirely effective (yne2)	39	19.50%
Effective enough (yne3)	35	17.50%
Completely effective (yne4)	11	5.50%
Nessuna risposta	0	0.00%
Non visualizzato	103	51.50%

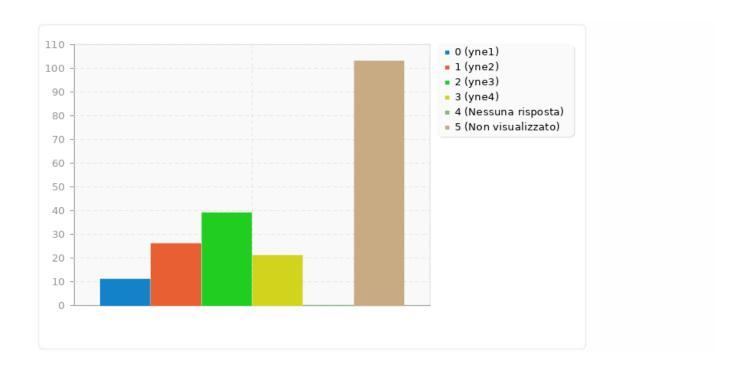
Riepilogo per P4(P404)[Developing a network of contacts]



Was your supervisor helpful in guiding your search for a position after SISSA?

Risposta	Conteggio	Percentuale
Not at all (yne1)	11	5.50%
No (yne2)	26	13.00%
Yes (yne3)	39	19.50%
Absolutely (yne4)	21	10.50%
Nessuna risposta	0	0.00%
Non visualizzato	103	51.50%

Was your supervisor helpful in guiding your search for a position after SISSA?



Overall, how would you rate your experience in SISSA?

Risposta	Conteggio	Percentuale
Completely unsatisfactory (yne1)	1	0.50%
Rather unsatisfactory (yne2)	18	9.00%
Satisfactory enough (yne3)	108	54.00%
Completely satisfactory (yne4)	73	36.50%
Nessuna risposta	0	0.00%
Non visualizzato	0	0.00%

Overall, how would you rate your experience in SISSA?

